Item Code: WB21.6SGB









- X Choice of depths available
- X Choice of colours available
- X Supplied assembled or flat packed
- X Aesthetically pleasing framed safety glass front door
- X Quick release doors and side panel
- X Adjustable front and rear 19" mounting profiles

Product Overview

The Environ WR is a range of wall-mounted 600mm wide racks designed for the installation of both cabling and equipment, suitable for a wide range of applications including local area networking (LAN) cabling and hardware, and the housing of security, audio and visual equipment.

Product Specifications

| Feature | Values |
|---------------------------|----------------------|
| Mounting Profile | Front and rear |
| Model | With permanent frame |
| Type of profile rail | L-shaped |
| Number of doors | 1 |
| Type of ventilation | Passive |
| Width | 600 mm |
| Height | 1037 mm |
| Depth | 600 mm |
| Modular spacing | 19 inch |
| Number of rack units (RU) | 21 |
| Max. load capacity | 63 kg |

Item Code: WB21.6SGB



| Material | Steel |
|-----------------|---------------|
| Type of surface | Powder coated |
| Colour | Black |
| RAL-number | 9004 |
| IP-rating | IP20 |

Additional specifications

| Features | Values |
|-------------------------------------|----------------|
| Frame | 1.20mm |
| Top cover and fan entry plate | 1.20mm |
| 19" mounting angles | 1.50mm |
| Side panels | 1.20mm |
| Front door frame | 1.20mm |
| Front door glass | 5.00mm |
| Cable Entry Knock Out (Roof & Base) | 230 mm x 45 mm |

Standards

| Standard | Detail |
|------------------------|---|
| BS EN 60297-3-100:2009 | Mechanical structures for electronic equipment. Dimensions of mechanical structures of the 482,6 mm (19 in) series. Basic dimensions of front panels, subracks, chassis, racks and cabinets |
| BS 3193:2008 | Specification for thermally toughened glass panels for use in domestic appliances |

Item Code: WB21.6SGB



Product images







Aesthetically pleasing design with framed glass front door



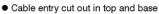






• Lockable, quick release side panels, for maximum access into cabinet







Angled vented roof

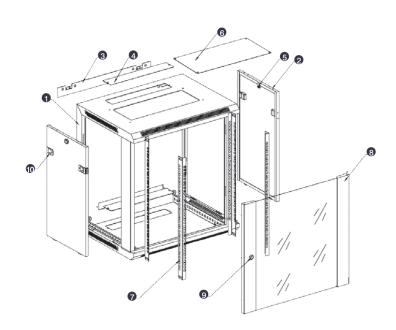


Adjustable 19" mounting profiles

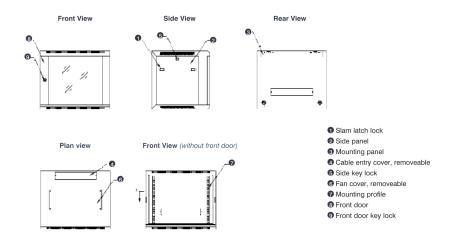
Item Code: WB21.6SGB



Exploded view



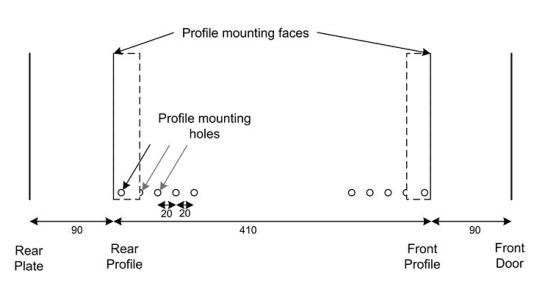
- 1 Frame
- Side panel
- Mounting panel
- 4 Cable entry cover, removeable
- Side key lock
- 6 Fan cover, removeable
- Mounting profile
- 8 Front door
- 9 Front door key lock
- To Slam latch lock



Item Code: WB21.6SGB



Product drawings



All dimensions in mm

Part Number Table

| Part Number | Description |
|-------------|--|
| WB12.6SG | Environ WR600 Wall Rack 12U x 600 mm Wide x 600 mm Deep - Grey |
| WB12.6SGB | Environ WR600 Wall Rack 12U x 600 mm Wide x 600 mm Deep - Black |
| WB15.6SG | Environ WR600 Wall Rack 15U x 600 mm Wide x 600 mm Deep - Grey |
| WB15.6SGB | Environ WR600 Wall Rack 15U x 600 mm Wide x 600 mm Deep - Black |
| WB18.6SG | Environ WR600 Wall Rack 18U x 600 mm Wide x 600 mm Deep - Grey |
| WB18.6SGB | Environ WR600 Wall Rack 18U x 600 mm Wide x 600 mm Deep - Black |
| WB21.6SG | Environ WR600 Wall Rack 21U x 600 mm Wide x 600 mm Deep - Grey |
| WB21.6SGB | Environ WR600 Wall Rack 21U x 600 mm Wide x 600 mm Deep - Black |
| WB6.6SG | Environ WR600 Wall Rack 6U x 600 mm Wide x 600 mm Deep - Grey |
| WB6.6SGB | Environ WR600 Wall Rack 6U x 600 mm Wide x 600 mm Deep - Black |
| WB9.6SG | Environ WR600 Wall Rack 9U x 600 mm Wide x 600 mm Deep - Grey |
| WB9.6SGB | Environ WR600 Wall Rack 9U x 600 mm Wide x 600 mm Deep - Black |
| WBFP12.6SG | Environ WR600 Wall Rack 12U x 600 mm Wide x 600 mm Deep - Grey, Flat Pack |
| WBFP12.6SGB | Environ WR600 Wall Rack 12U x 600 mm Wide x 600 mm Deep - Black, Flat Pack |
| | |

Item Code: WB21.6SGB



| WBFP15.6SG | Environ WR600 Wall Rack 15U x 600 mm Wide x 600 mm Deep - Grey, Flat Pack |
|-------------|--|
| WBFP15.6SGB | Environ WR600 Wall Rack 15U x 600 mm Wide x 600 mm Deep - Black, Flat Pack |
| WBFP18.6SG | Environ WR600 Wall Rack 18U x 600 mm Wide x 600 mm Deep - Grey, Flat Pack |
| WBFP18.6SGB | Environ WR600 Wall Rack 18U x 600 mm Wide x 600 mm Deep - Black, Flat Pack |
| WBFP21.6SG | Environ WR600 Wall Rack 21U x 600 mm Wide x 600 mm Deep - Grey, Flat Pack |
| WBFP21.6SGB | Environ WR600 Wall Rack 21U x 600 mm Wide x 600 mm Deep - Black, Flat Pack |
| WBFP6.6SG | Environ WR600 Wall Rack 6U x 600 mm Wide x 600 mm Deep - Grey, Flat Pack |
| WBFP6.6SGB | Environ WR600 Wall Rack 6U x 600 mm Wide x 600 mm Deep - Black, Flat Pack |
| WBFP9.6SG | Environ WR600 Wall Rack 9U x 600 mm Wide x 600 mm Deep - Grey, Flat Pack |
| WBFP9.6SGB | Environ WR600 Wall Rack 9U x 600 mm Wide x 600 mm Deep - Black, Flat Pack |

Excel is a world class premium performing end to end infrastructure solution designed, Manufactured, supported and delivered without compromise.

